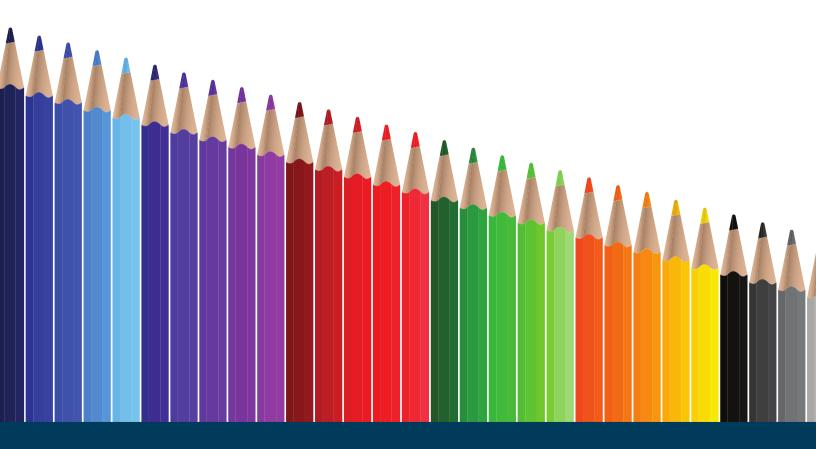
Back-to-School with Boys Town Training & Press

Communication







Communication

Have you ever heard the phrase, communication is key? Learning to talk with others, greet someone, get someone's attention and ask for help are all important skills. These skills will help you in every area of your life... for the rest of your life!







Skills to Review with Students

Talking with Others

- 1. Look at the person.
- 2. Use a pleasant voice.
- 3. Ask questions.
- 4. Don't interrupt.

Introducing Yourself

- 1. Look at the person. Smile.
- 2. Use a pleasant voice.
- 3. Offer a greeting. Say "Hi, my name is..."
- 4. Shake the person's hand or give them a wave.
- 5. When you leave, say "It was nice to meet you."

Choosing Appropriate Words to Say

- 1. Look at the situation and the people around you.
- 2. Know the meanings of words you are about to say.
- 3. Refrain from using words that will offend people around you or that they will not understand.
- 4. Decide what thought you want to put into words and then say the words.

Skills to Review with Students

Getting the Teacher's Attention

- 1. Look at the teacher.
- 2. Raise your hand calmly.
- 3. Wait to be acknowledged by the teacher.
- 4. Ask questions or make requests in a calm voice.

Initiating a Conversation


- 1. Look at the person or people you are talking with.
- 2. Wait until no one else is talking about another topic.
- 3. Use a calm, pleasant voice tone.
- 4. Ask a question of the other person or begin talking about a new conversation topic.
- 5. Make sure new conversation topics are about appropriate activities and will not offend other people.

Listening to Others

- 1. Look at the person who is talking.
- 2. Sit or stand quietly; avoid fidgeting, yawning, or giggling.
- 3. Wait until the person is finished speaking before you speak.
- 4. Show that you understand (say "Okay," "Thanks," or "I see").

Freddie the Fly: Connecting the Dots

Directions: Think about a time when you misunderstood someone. There are clues that can help you connect the dots when you aren't sure what someone means. Use the lines provided to write down different voice tones, facial expressions, and body language that can help you connect the dots.



Text and Illustrations Copyright © 2020 by Father Flanagan's Boys' Home

Freddie the Fly: Truth or Care

Directions: Sort each phrase into one of the buckets by drawing a line from the phrase to the correct bucket. If the phrase is an unnecessary opinion that isn't helpful, put it in the "FLUSH" bucket. If the phrase is kind and truthful, put it in the "SAY" bucket.



That soup tastes like dirt.

Your new haircut makes you look like roadkill.

You seemed like you were having fun singing.

I love the color of your glasses.

Your singing sounded like a shrieking cat.



Text and Illustrations Copyright @ 2020 by Father Flanagan's Boys' Home



Directions: Interview a classmate. Ask questions to learn more about them. Write their answers below.





Draw a picture on the back of this worksheet that shows everything you learned.

Back-to-School with Boys Town Training & Press

Follow us on Social Media!

- f @BoysTownTraining
- D OBT_Ed
- P @Boys Town Training
- Boys Town Training

Visit boystowntraining.org/lesson-plans for more FREE lesson plans.

- f @BoysTownPress
- Boys Town Press
- @BoysTownPress
- P @BoysTownPressPins

Use coupon code B2S2020 at boystownpress.org for 25% off of Boys Town Press storybooks and activities!

The Boys Town Education Model

Empowering Learning Communities | Transforming Social Climates

ARE YOU IMPLEMENTING THE BOYS TOWN EDUCATION MODEL IN YOUR CLASSROOM OR SCHOOL?

If so, be sure to take advantage of all the resources we have to help you!

- FREE on-demand webinars you can watch anytime
- Low-cost on-demand training to help you practice the teaching interactions, increase your fluency and confidence and learn more about helping children learn skills and develop their social and emotional competencies.
- Free Social Skills Lesson Plans
- Check out the Boys Town Press for additional resources and books that are designed to support behavior change and skill teaching.

We have many options to meet your needs! The first step is to just have a conversation to talk about your goals and needs. We help you develop a plan that can range from attending an oncampus national workshop to having Boys Town Trainers come to you to train staff, trainers, and consultants. Just like behavior interventions and supports it is not one size fits all.


If you want to learn more about our Model and tools, be sure to visit our website. We have webinars, articles and resources with information on how our model can help you build social and emotional competencies in all students to improve school culture and build positive relationships.




Boys Town Press

IMPROVING CHILDREN'S BEHAVIOR THROUGH ENTERTAINING STORIES


NEW TITLES FALL 2020




Celebrate the many talents of others




Learn the difference between reporting & tattling




Help your child with their bedtime routine



Teach children how & when to get an adult's attention




Learn to ignore distractions & stay on task



Teach children the difference between snitching & reporting



Learn the difference between teasing & bullying



Learn about using integrity & doing the right thing

WHAT WE DO

Our publications are based on the proven techniques used in our Boys Town Programs. When you purchase from Boys Town Press, you help support our mission of strengthening children, families and communities through our life-changing care.

OUR PRODUCTS...

give practical, real-world skills you can use to manage behavior, build strong relationships, and teach social skills to children.

JOIN OUR EMAIL LIST

Receive special content, FREE resources, private discounts and more just by joining our email list!



@BoysTownPress



@BoysTownPress



@BoysTownPress



@BoysTownPressPins

